

22-23 Climate Survey for Parents/Guardians

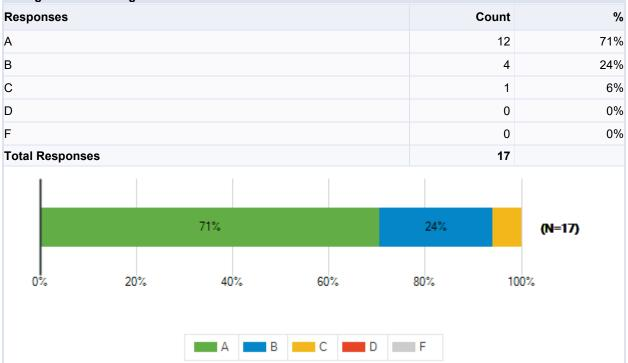
Survey Results

Long Elementary

Lamar Consolidated ISD February 1 - 22, 2023



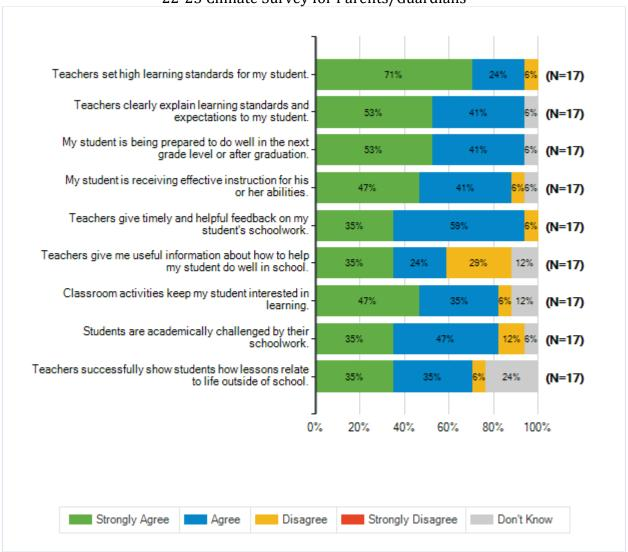
Students receive grades of A, B, C, D or F to report the quality of their work. What grade would you give the overall quality of the education at your student's school? On this scale, A represents outstanding, C is average and F is failing.



How strongly do you agree or disagree with each of the following statements?

Below are statements about the quality of education your student receives at this school. As you respond, please think about your experiences this school year.

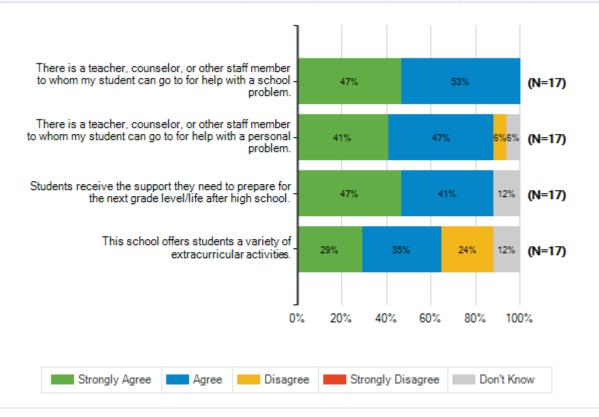
		Strongly Agree	Agree	Disagree	Strongly Disagree	Don't Know	Total Responses
	Teachers set high learning	12	4	1	0	0	
(a)	standards for my student.	71%	24%	6%	0%	0%	17
	Teachers clearly explain	9	7	0	0	1	
(b)	learning standards and expectations to my student.	53%	41%	0%	0%	6%	17
	My student is being prepared	9	7	0	0	1	
(c)	to do well in the next grade level or after graduation.	53%	41%	0%	0%	6%	17
	My student is receiving	8	7	1	0	1	
(d)	effective instruction for his or her abilities.	47%	41%	6%	0%	6%	17
	Teachers give timely and	6	10	1	0	0	
(e)	helpful feedback on my student's schoolwork.	35%	59%	6%	0%	0%	17
	Teachers give me useful	6	4	5	0	2	
(f)	information about how to help my student do well in school.	35%	24%	29%	0%	12%	17
	Classroom activities keep my	8	6	1	0	2	
(g)	Classroom activities keep my student interested in learning.	47%	35%	6%	0%	12%	17
	Students are academically	6	8	2	0	1	
(h)	n) challenged by their schoolwork.	35%	47%	12%	0%	6%	17
	Teachers successfully show	6	6	1	0	4	
(i)	students how lessons relate to life outside of school.	35%	35%	6%	0%	24%	17



How strongly do you agree or disagree with each of the following statements?

Below are statements about the support students receive at school. As you respond, please think about your experiences this school year.

		Strongly Agree	Agree	Disagree	Strongly Disagree	Don't Know	Total Responses
	There is a teacher, counselor, or other staff member to	8	9	0	0	0	
(a)	whom my student can go to for help with a school problem.	47%	53%	0%	0%	0%	17
	There is a teacher, counselor, or other staff member to whom my student can go to for help with a personal problem.	7	8	1	0	1	
(b)		41%	47%	6%	0%	6%	17
	Students receive the support they need to prepare for the next grade level/life after high school.	8	7	0	0	2	
(c)		47%	41%	0%	0%	12%	17
	This school offers students a variety of extracurricular activities.	5	6	4	0	2	
(d)		29%	35%	24%	0%	12%	17

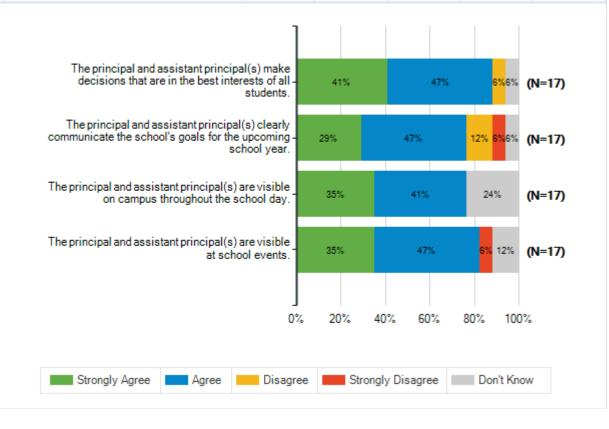


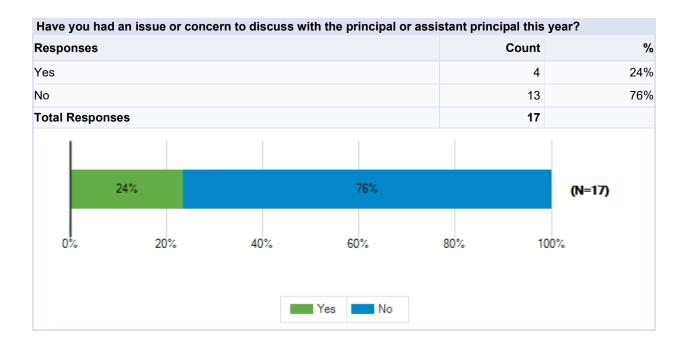
How strongly do you agree or disagree with each of the following statements? Below are statements about the support students receive at school. As you respond, please think about your experiences this school year. **Strongly** Strongly Total Agree Disagree **Don't Know** Disagree Responses **Agree** 9 0 7 0 My student receives support (a) that addresses his or her 17 41% 53% 6% 0% 0% individual needs. 7 10 0 0 0 (b) My student's teacher(s) is/are available when needed. 17 41% 0% 0% 0% 59% My student is able to 10 6 1 0 0 (c) complete all of his/her assignments in a timely 17 59% 35% 0% 0% 6% manner. My student receives support that addresses his or her (N=17)41% individual needs. My student's teacher(s) is/are available when needed. (N=17) 41% My student is able to complete all of his/her 59% 35% (N=17)assignments in a timely manner. 0% 20% 40% 60% 80% 100% Strongly Disagree Strongly Agree Agree Disagree Don't Know

How strongly do you agree or disagree with each of the following statements?

Below are statements related to the principal and assistant principals. As you respond, please think about your experiences this school year.

		Strongly Agree	Agree	Disagree	Strongly Disagree	Don't Know	Total Responses
	The principal and assistant principal(s) make decisions	7	8	1	0	1	
(a)	that are in the best interests of all students.	41%	47%	6%	0%	6%	17
	The principal and assistant principal(s) clearly (b) communicate the school's goals for the upcoming school year.	5	8	2	1	1	
(b)		29%	47%	12%	6%	6%	17
	The principal and assistant principal(s) are visible on campus throughout the school day.	6	7	0	0	4	
(c)		35%	41%	0%	0%	24%	17
	The principal and assistant principal(s) are visible at school events.	6	8	0	1	2	
(d)		35%	47%	0%	6%	12%	17



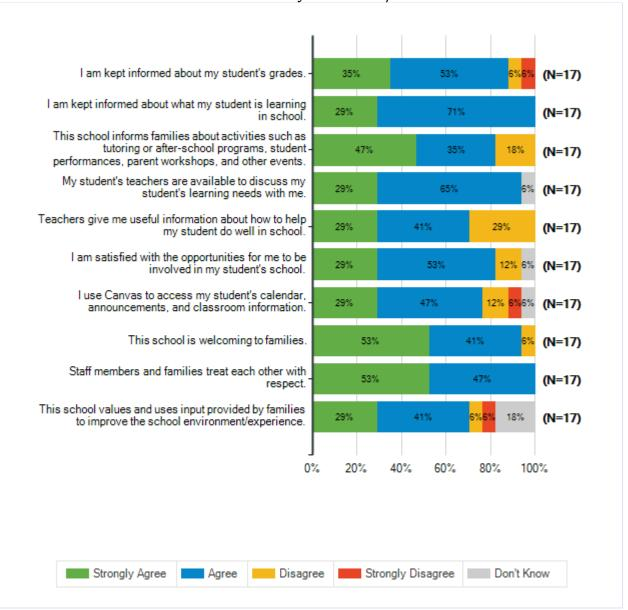


		Strongly Agree	Agree	Disagree	Strongly Disagree	Don't Know	Total Responses
		3	1	0	0	0	Responses
a) ;	he or she was available to talk to you.	75%	25%	0%	0%	0%	4
	he or she was courteous	3	1	0	0	0	
	and listened to your concerns.	75%	25%	0%	0%	0%	4
	he or she responded to	3	1	0	0	0	
	your concerns in a professional manner.	75%	25%	0%	0%	0%	4
	he or she received your	3	1	0	0	0	
(b	he or she resolved your concerns.	75%	25%	0%	0%	0%	4
	he or she was court	eous and liste	ened to your concerns.	75% 75%		25%	N=4)
	he or she respon	ded to your co professio	oncerns in a onal manner.			25% (N=4)
	he or she	e resolved yo	ur concerns	7.	5%	25%	N=4)
			0%	20%	40% 60%	80% 100%	

How strongly do you agree or disagree with each of the following statements?

Below are statements about the relationship between you and your student's school. As you respond, please think about your experiences this school year.

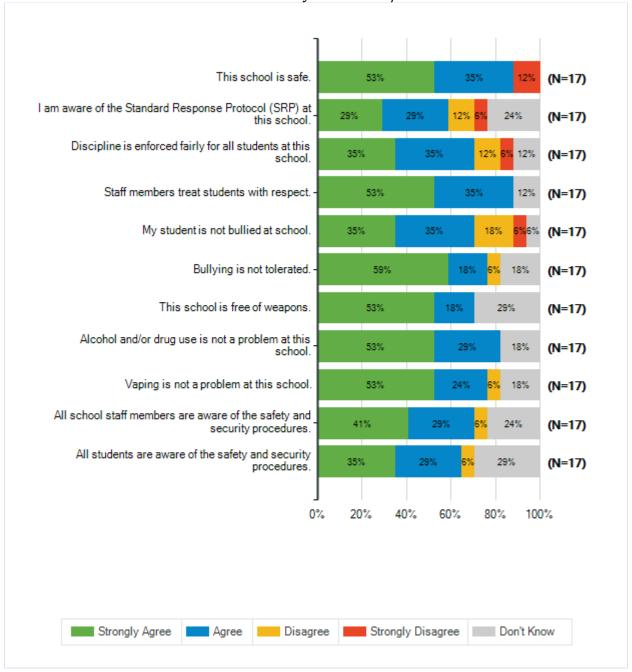
pie	ase think about your experie		chool year.				
		Strongly Agree	Agree	Disagree	Strongly Disagree	Don't Know	Total Responses
	I am kept informed about my	6	9	1	1	0	
(a)	student's grades.	35%	53%	6%	6%	0%	17
	I am kept informed about	5	12	0	0	0	
(b)	what my student is learning in school.	29%	71%	0%	0%	0%	17
	This school informs families about activities such as tutoring or after-school	8	6	3	0	0	
(c)	programs, student performances, parent workshops, and other events.	47%	35%	18%	0%	0%	17
	My student's teachers are	5	11	0	0	1	
(d)	available to discuss my student's learning needs with me.	29%	65%	0%	0%	6%	17
	Teachers give me useful) information about how to help my student do well in school.	5	7	5	0	0	
(e)		29%	41%	29%	0%	0%	17
	I am satisfied with the	5	9	2	0	1	
(f)	opportunities for me to be involved in my student's school.	29%	53%	12%	0%	6%	17
	I use Canvas to access my	5	8	2	1	1	
(g)	student's calendar, announcements, and classroom information.	29%	47%	12%	6%	6%	17
	This calcal is suplemented to	9	7	1	0	0	
(h)	This school is welcoming to families.	53%	41%	6%	0%	0%	17
	Staff members and families	9	8	0	0	0	
(i)	treat each other with respect.	53%	47%	0%	0%	0%	17
	This school values and uses	5	7	1	1	3	
(j)	input provided by families to improve the school environment/experience.	29%	41%	6%	6%	18%	17



How strongly do you agree or disagree with each of the following statements?

Below are statements related to safety and behavior. As you respond, please think about your experiences this school year.

tnis	s school year.						
		Strongly Agree	Agree	Disagree	Strongly Disagree	Don't Know	Total Responses
		9	6	0	2	0	
(a)	nis school is safe.	53%	35%	0%	12%	0%	17
	I am aware of the Standard	5	5	2	1	4	
(b)	Response Protocol (SRP) at this school.	29%	29%	12%	6%	24%	17
	D	6	6	2	1	2	
(c)	Discipline is enforced fairly for all students at this school.	35%	35%	12%	6%	12%	17
	Staff members treat students with respect.	9	6	0	0	2	
(d)		53%	35%	0%	0%	12%	17
	My student is not bullied at school.	6	6	3	1	1	
(e)		35%	35%	18%	6%	6%	17
		10	3	1	0	3	
(f)	Bullying is not tolerated.	59%	18%	6%	0%	18%	17
	This school is free of	9	3	0	0	5	
(g)	weapons.	53%	18%	0%	0%	29%	17
	Alcohol and/or drug use is not	9	5	0	0	3	
(h)	a problem at this school.	53%	29%	0%	0%	18%	17
	Vaping is not a problem at	9	4	1	0	3	
(i)	this school.	53%	24%	6%	0%	18%	17
	All school staff members are	7	5	1	0	4	
(j)) aware of the safety and security procedures.	41%	29%	6%	0%	24%	17
	All students are aware of the	6	5	1	0	5	
(k)	safety and security procedures.	35%	29%	6%	0%	29%	17

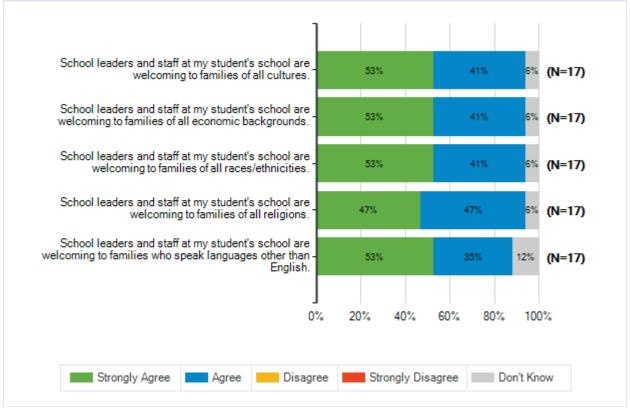


How strongly do you agree or disagree with each of the following statements? Below are statements related to how the school is managed. As you respond, please think about your experiences this school year. **Strongly** Strongly Total Agree Disagree **Don't Know** Disagree Responses **Agree** 8 8 0 0 (a) My student's school is clean. 17 47% 47% 6% 0% 0% 7 9 0 0 1 (b) My student has the resources needed for classes. 17 41% 0% 0% 6% 53% My student's school is well-9 7 0 0 1 maintained, with working air (c) conditioning and heat, 17 6% 0% 0% 53% 41% adequate lighting, and wellkept grounds. My student's school is clean. 47% 47% (N=17)My student has the resources needed for classes. 41% (N=17)My student's school is well-maintained, with working air conditioning and heat, adequate lighting, and-53% 41% (N=17)well-kept grounds. 0% 20% 40% 60% 80% 100% Strongly Disagree Strongly Agree Agree Disagree Don't Know

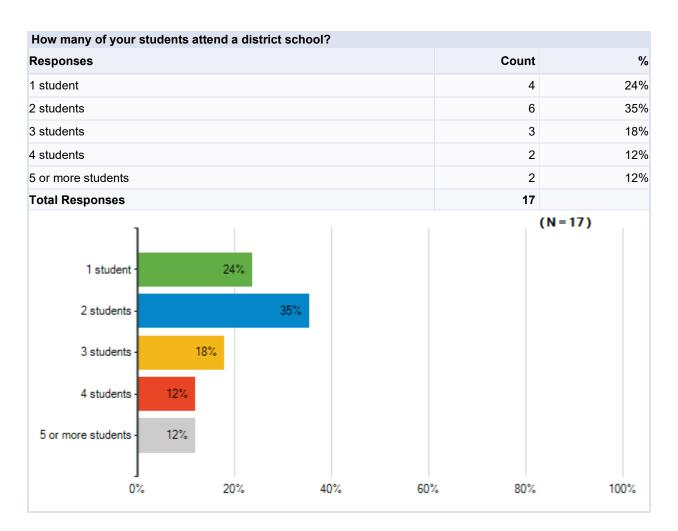
Culture and ClimateThinking about Long Elementary , how strongly do you agree or disagree with each of the following statements?

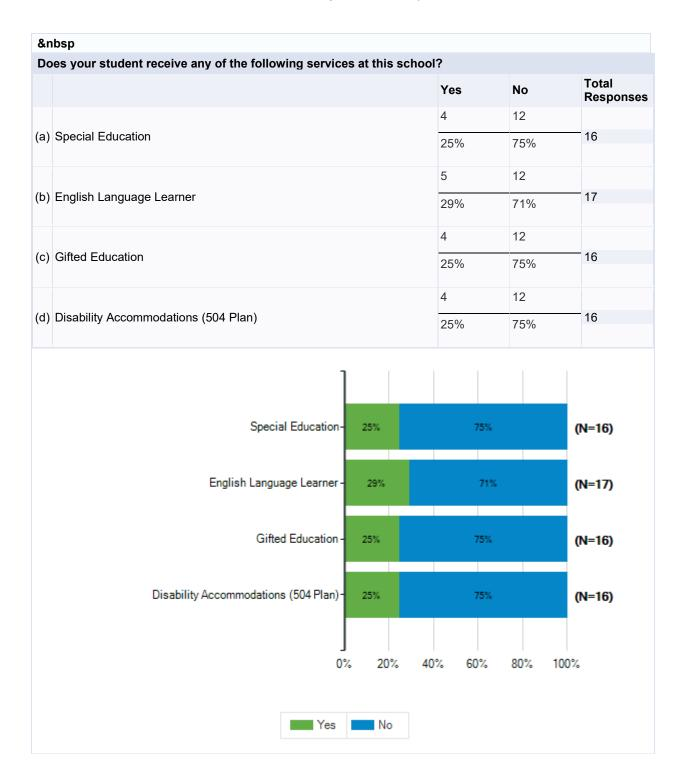
Culture and ClimateThinking about Long Elementary , how strongly do you agree or disagree with each of the following statements?

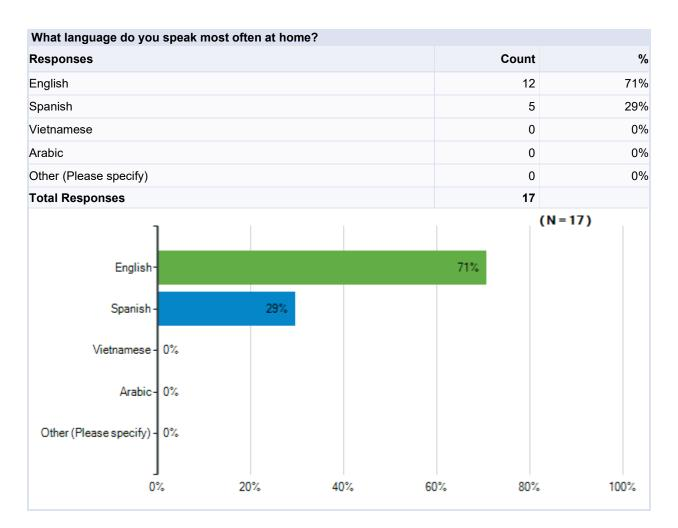
		Strongly Agree	Agree	Disagree	Strongly Disagree	Don't Know	Total Responses
	School leaders and staff at my student's school are	9	7	0	0	1	
(a)	welcoming to families of all cultures.	53%	41%	0%	0%	6%	17
	School leaders and staff at my student's school are	9	7	0	0	1	
(b)	welcoming to families of all economic backgrounds.	53%	41%	0%	0%	6%	17
	School leaders and staff at my student's school are	9	7	0	0	1	
(c)	welcoming to families of all races/ethnicities.	53%	41%	0%	0%	6%	17
	School leaders and staff at my student's school are	8	8	0	0	1	
(d)	welcoming to families of all religions.	47%	47%	0%	0%	6%	17
	School leaders and staff at my student's school are welcoming to families who speak languages other than English.	9	6	0	0	2	
(e)		53%	35%	0%	0%	12%	17



Responses				Count	%
Pre-Kindergarten				0	0%
Kindergarten				1	6%
Grade 1				3	18%
Grade 2				3	18%
Grade 3				2	12%
Grade 4				3	18%
Grade 5				5	29%
Grade 6				0	0%
Grade 7				0	0%
Grade 8				0	0%
Grade 9		0	0%		
Grade 10		0	0%		
Grade 11		0	0%		
Grade 12				0	0%
Total Responses		17			
Pre-Kindergarten - 0% Kindergarten - 6% Grade 1 - 6% Grade 2 - 12% Grade 3 - 12% Grade 5 - 6% Grade 5 - 6% Grade 7 - 0% Grade 8 - 0% Grade 9 - 0% Grade 10 - 0% Grade 11 - 0%	18%			(N =	17)
Grade 12 - 0% 0%	20%	40%	60%	80%	100%







Responses			Cou	nt	%
Mail				4	24%
Email			•	13	76%
Telephone			•	12	71%
Website				1	6%
Notices brought home by student				6	35%
In-person meetings				3	18%
Other (Please specify)				0	0%
Total Unique Responses				17	
Total Responses			3	39	
Ma Ema Telephon Websit Notices brought home by stude	6% e	35%	76%		
In-person meeting Other (Please specify					

Note: Multiple answers per participant possible. Percentages added may exceed 100 since a participant may select more than one answer for this question.

40%

60%

80%

100%

20%

0%

